N450 CC





We always design the yacht around you

When you choose Najad, you have the opportunity to put your mark on one of the most enjoyable investments of your life. Together with our team of top competence in all areas of boatbuilding, you can personalize your yacht to become a personal statement. An expression of individuality and style linked to your needs on board. This interaction is a vital dynamic in our being. It constantly challenges and develops us. It keeps us at the forefront of boatbuilding, and allows us to put our mark on those magical moments.

A history of shipbuilders

Our heritage dates back to the first boatmen on the island of Orust, Sweden. They were followed by generations of skilled boatbuilders, sailors and fishermen, who lived and sailed under harsh conditions. The sea dictated the conditions and was a constant reminder of the vital necessity of quality in all things. Coming from this tradition, the first Najad was introduced in the early 1970s. The stability and sailing dynamics were a revelation. Ever since, Najad has been a leader in developing the boatbuilding tradition.



The Najad brand stands for quality, robust design, craftmanship and comfort. The yachts are true blue water cruisers with an unprecedented attention to details, safety, and user friendliness. Everything from the design process to the naval architect work of the yachts are carefully thought thru. The yachts are easy to keep in the best condition due to the very high build standard. If you are looking for the best overall yacht in the 40 to 60 feet range then Najad is the obvious choice for you. Many thanks for your attention and please enjoy the Najad experience.

Yours Sincerely Jörgen Ottosson, CEO Najad



Modern ocean cruiser

Continuing the success of the highly appreciated N440 CC, Najad are very proud to announce the new N450 CC. The new N450 CC includes a vast number of updates and improvements all over the yacht, from increased amount of natural light, improved technical installations, larger sail areas and much more.

DESIGN FOR CRUISING

This magnificent yacht has been created based on our core principles, i.e. quality, performance, safety, comfort and excellent seaworthiness. The result is a great long-distance cruiser that offers comfort and sailing performance combined with contemporary styling. The safe and well protected centre cockpit layout is continuing to be one of the hallmarks of the new N450 CC.

A POWERFUL COMBINATION

The shape of the hull, the lengthy water line, the vertical stem and wide transom enables the performance for which the boat is known far and wide. Since the yacht carries the beam all the way to the aft the sailing, as well as living in the spacious interior, is just sheer fun. A deep lead bulb keel and a balanced spade rudder provides second to none maneuverability and world-class sailing performance. All in all, the new N450 CC is simply the best 45 feet sailing yacht on the market today.



A short selection of the many improvements

- Keel stepped mast which is the absolutely strongest way of fitting a mast – allows for two spreader rig which enables the shroud V1 to be moved outwards to the toe rail and shroud D1 to be moved inwards to the coach roof. Makes the access from cockpit to foredeck safe and easy in between the shrouds. Very important in rough seas.
- Two spreader rig instead of three spreader rig. Gives less rig hardware to handle when stepping and un-stepping the mast.
- Much larger cockpit. Both wider (15 cm) and longer (11 cm). For better comfort and more room for crew.
- All portlight and skylights flush mounted.
- Two additional skylights in forward super cabin.
- Two additional portlights in cabin roof facing saloon.
- Six portlights in hull.
- All glass brighter for more natural light in the whole boat.
- Companionway sliding hatch in hardened laminated glass for natural light.Washboard in hardened laminated glass and spring loaded with stepless height setting.
- New companionway with leaner staircase for improved floor area in saloon and better walk thru to navigational station and galley.
- Larger table in cockpit.

- New rudder release shape on aft edge for minimal vibrations in steering wheel and faster sailing.
- Re-location of batteries for easy access and maintenance.
- All relevant technical installations such as pumps, inverters, generators, fuses, electrical panels etc. re-located to engine compartment. For easy access, good maintenance possibilities and well insulated for lower noise.
- Improved head room, 10 mm in the whole boat.
- Improved length of berths in forward and aft cabin, 17 and 18 mm respectively. Wider berths in guest cabin, 33 mm.
- Larger floor area in guest cabin.
- Larger door between galley and aft cabin with improved headroom.
- Larger tanks; + 85 liters fuel tank, +63 liters fresh water tank, +10 liters holding tanks.
- Additional storage at the transom.
- More sail area.
- 39 more options to choose from.
 For instance; dishwasher, induction cooktop, larger fridge/freezer, more powerful main engine, additional cleats, sails combinations, more entertainment, CCTV, enhanced navigation kit, bus systems, arch on aft deck etc.

Spring loaded wash board made of hardened laminated dark glass.

Nama asocc

Steering pedestal head ⊢ with grab handle and all functions for single handed sailing.

Generously equipped with two winches on each side as standard. Giving the flexibility of always having a free winch for quick maneuvers.

Main sheet tacking outside of cockpit.

Hydraulic back stay tensioner.

Stainless steel pushpit with integrated teak seats.

High safety with ISAF life raft mounted on pushpit.

Large drained stowage locker.

Large bathing platform with integrated ladder. Protective windscreen with hardened laminated glass mounted in a solid stainless steel frame. Elegant and safe with flush mounted deck hatches.



Easy removable stainless steel bow sprit for tacking of sails, anchor support and fitting a bow ladder.

Solid teak on deck, coachroof, bathing platform and in cockpit area.

Keel stepped mast for maximum stability, strength and safety.

Six ventilators and opening skylights and portlights provide a good climate and ventilation on board.

Clean and safe with halyard lead through coachroof.

Premium quality stainless steel self-tailing winches.

Lots of natural light through the many skylight and portlights.

Beautiful and practical exterior design

The new N450 CC is a unique yacht in her class. For a 45-foot cruiser she is extremely efficient in the water and responsive at helm. She is also very secure and stable in even the toughest of conditions due to her sturdy construction and robust design. This is of course in line with what you expect from a real Najad. The hull is shaped for excellent wave piercing capabilities, both under sail and power. This is key for comfort on long distance cruising. All these characteristics and easy handling by a short- or single-handed crew gives you safety, freedom and flexibility when crossing the oceans.

The deck layout offers clean open deck areas with flushed skylights and deck hatches. All trim points are lead under deck to cockpit and are easily accessible to helmsman. The safe and well protected large centre cockpit is located close to the center of gravity. Because of its central positioning the helmsman is close to all important things such as winches, sailing gear and navigation station. Since the cockpit is far away from the sea it is very safe in hard weather and it is easy to control the boat from the central positioning. Aft of the cockpit is a large sun bathing deck. The wide transom with the large bathing platform is perfect for water sport activities.





Exterior styling

The customization of a Najad is not limited to technical equipment and layout selection. When choosing Najad you can also put a mark on the exterior look of your yacht.

The new N450 CC comes as standard with a white hull with hallmark Najad red stripes and a pearl white canvas on sprayhood. Optional colors include silver or dark grey color on trim and water line and/or sprayhood. Mix and match as you like according to your preferences.

Additional colors and hull and deck coloring is available on request.

HULL TRIM

Trim and water line.

1 1	
] [



Red stripes Silver grey stripes (optional)

Dark grey stripes (optional)

FABRICS

(standard)

Sprayhood, sprayhood extension, bimini and table cover.





Sails

The sails for the new N450 CC are made of high quality, laminated cloth from UK Sailmakers - one of the world's most established groups of sail makers with over 50 lofts and service centers.







Triradial DCX (standard)

X-drive S-glas (optional)

X-drive Carbon (optional)


Rigging

The new N450 CC is equipped with rigging from Seldén – the worlds leading manufacturers of spar and rigging systems. An aluminium mast with two spreaders and furlex are standard. In-mast furling with or without an electric motor is available as an option. There is also the option of carbon fiber or white or black laquerering of mast, boom and rod kick.



Electric Furlex (optional)







Saloon and galley

The interior of the new N450 CC is modern and elegant with clean lines and plenty of natural light, space, and comfort.

The big opening skylight and fixed hardened glass panel in the ceiling together with the many portlights in the hull and coachroof makes the saloon bright and spacious. There is plenty of space for the whole crew to be together for meals and room for enjoying a good social life on board. The dining area with its comfortable settees and large foldable table enables dining for a crew of eight enjoying a well-cooked meal. The headroom is an impressive two meters.

The new N450 CC holds the Najad hallmark of a large and well planned seagoing galley. All worktops are in durable Corian and the galley offers all possible kitchen equipment such as double sinks, pressurized hot and cold water, pressurized salt water, large separated fridge and freezer, induction cooktop, microwave, stove, dishwasher, washing machine etc.

The navigation station with its large forward-facing navigation table and comfortable safe seating is situated on starboard side, conveniently beside the companionway offering a good contact to both cockpit and saloon.









Cabins and suites

The new N450 CC has been designed for both long-distance cruise and coastal hopping thanks to the many different interior options available. At standard there are spacious cabins in aft and fore each with its own large head with shower. The many interior options allow for two cabins in front of the mast making this yacht designed both for a smaller and a larger crew.

The aft cabin suite which is perfect as owner's cabin has a generous and comfortable king size island berth, comfortable seats on each side of the bed and multiple lockers and wardrobes for long stay. The forward super cabin has a full king size island berth, and lots of wardrobes and lockers for personal belongings on port side in the corridor. For those wanting more sleeping spaces there is an option of a guest cabin with two bunk beds forward of the main bulkhead.

The heads and shower rooms on the new N450 CC holds the hallmark of the Najad standard with good ventilation, large Corian[®] worktops, lots of storage in lockers and cabinets and roomy showers – all made of top of the line materials.



Interior styling and customization

The interior of the new N450 CC is characterized by top quality craftsmanship and woodwork, executed with extreme attention to detail. Joinery of interior and cabinets are screwed and glued for optimal strength and to avoid unwanted sounds.

The yacht comes as standard with a classically Najad hallmark mahogany furnishing with options for both white oak and teak. Throughout the interior you'll find contrasting finish/color on selected details such as inlays and skirtings in doors, companionway, and saloon table.

When it comes to personalizing the interior, the new N450 CC is a dream come true for those who value customizing. Colors, fabrics, worktops and more can be matched in many different styles and colors to build a unique yacht.

How would you like it?

WOODS



FLOORING



Jatoba with dark stripes (standard) Teak with dark stripes (optional)

BULKHEADS



Mahogany (standard) Platinum white (optional)

WORKTOPS IN GALLEY AND HEADS



Antarctica (standard) Deep cloud (optional)

SOFA UPHOLSTERY CHENILLE



Cream white (standard)

Navy blue (optional)

SOFA UPHOLSTERY MARINE LEATHER



lschia Navy

Blue arrow

(optional)

(optional)

Eggshell (optional)


Navy (optional)

SOFA UPHOLSTERY ALCANTARA

BED COVER

Bianco

(optional)



Red arrow (standard)




Blue-white stripes


(optional)

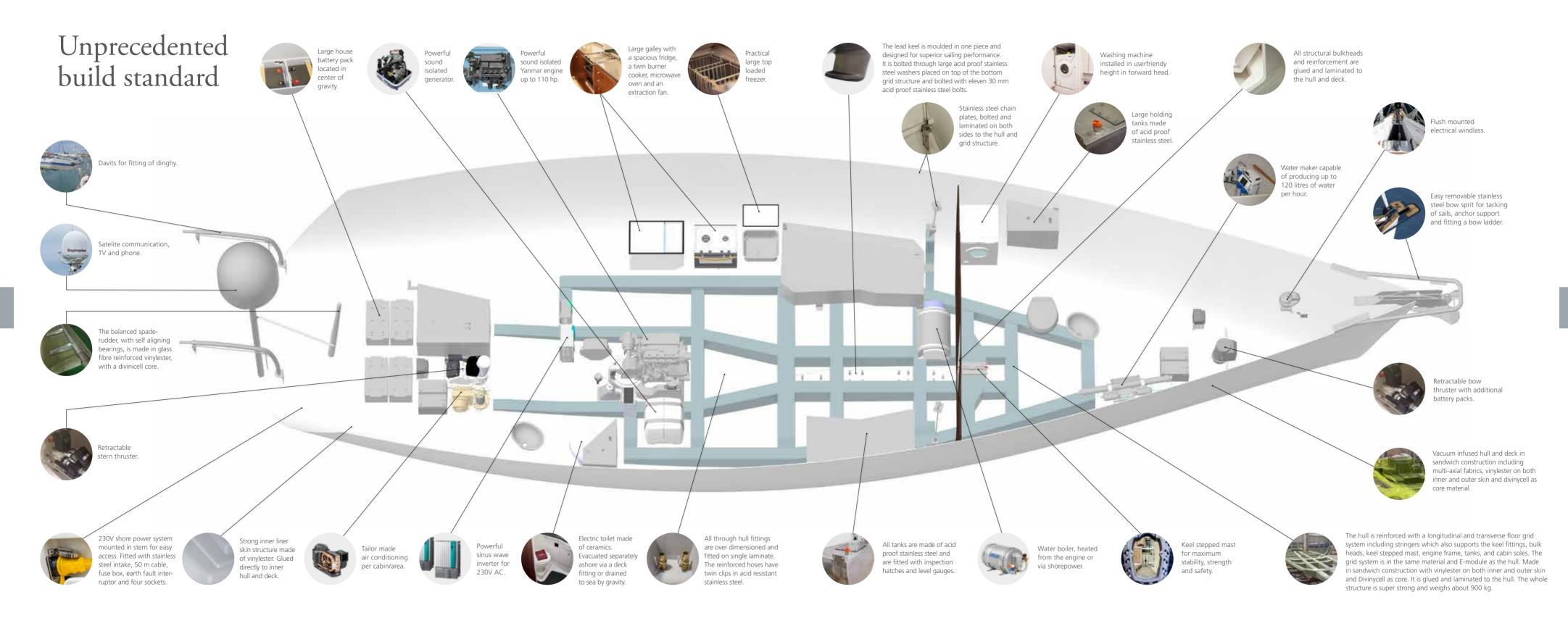
CURTAINS





Ultramarine (standard) White (optional)





Specifications and layout

TECHNICAL SPECIFICATION

Length overall	13,50 m
Length waterline	12,20 m
Beam	4,05 m
Draught (optional draught)	2,40 m (2,10 m)
Displacement	14 200 kg
Ballast	4 800 kg
Mast height above water line	21,40 m
Engine	Yanmar 4JH80 (59kW) 80hp
Fuel capacity (optional)	450 litres (190 litres)
Water capacity (optional)	550 litres (190 litres)
Holding tank	2 x 80 litres
HULL, DECK AND KEEL MATERIALS	
Vacuum infused sandwich construction	
Hull & deck material	E-Glass Vinylester/Polyester
Core material	Divinycell
Keel type	Lead bulb
SAILS	

102 m²

55 m²

47 m²

85 m²

143 m²

16 m²

DESIGN AND CONSTRUCTION

Najad AB and Judel/Vrolijk & Co



Reservations

Cruising

Furling jib Code 0

Spinnaker

Gennaker

Full battened main

Heavy staysail, main

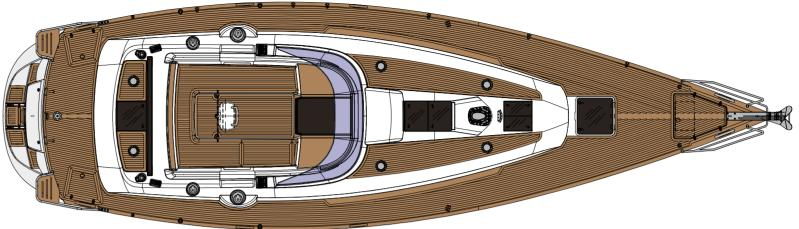
Heavy staysail, jib

Najad believes the specifications in this brochure to be correct at the time of printing, however, there is always the possibility of details being changed. This can be due to model year changes, printing errors, price adjustments or other reasons. In respect of the legal purchase terms, this is only a guideline to describe the product. Najad especially reserves the right to change the design and reduce or change the standard equipment, the choice of products, materials and the technical solution of the product without notice. The yachts in this brochure may show optional equipment.

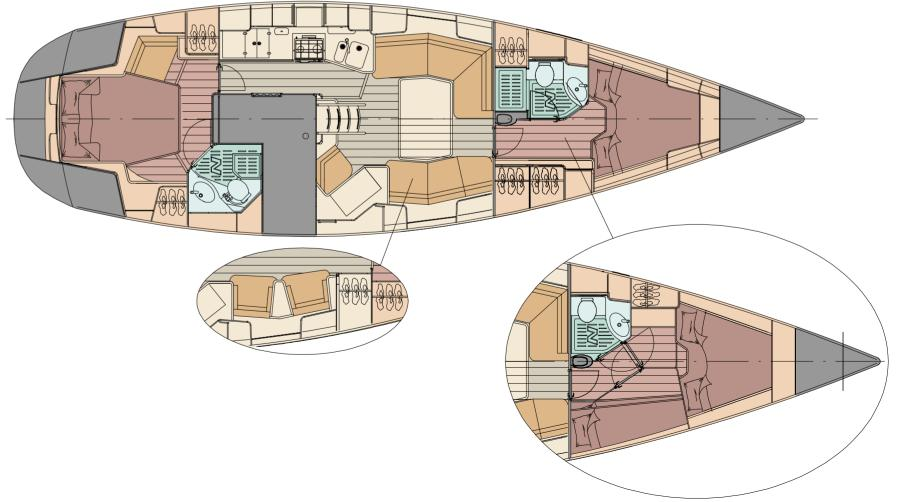
18

Valid from 2017-12-01. Replaces all previous brochures.

DECK LAYOUT



INTERIOR LAYOUT



N450 CC

















